

Fact Sheet



Energy Businesses Regulatory Performance Report 2014-15

Energy businesses 2014-15 performance outcomes

SA Power Networks met all its customer and network reliability service standards.

Customers experienced the lowest average duration of supply interruptions (152 minutes per customer) since 2007-08.

ElectraNet's transmission services continued to be reliable and transmission outages contributed only one per cent to the duration of outages experienced by customers.

Continuing the downwards trend of the past five years, the amount of gas lost from Australian Gas Networks' gas distribution network reduced to approximately four per cent of gas entering the distribution system.

Background

This fact sheet provides a summary of the 2014-15 performance outcomes for regulated energy businesses in South Australia. This includes the network service/reliability performance of the energy network businesses – SA Power Networks (electricity distribution), ElectraNet (electricity transmission) and Australian Gas Networks (gas distribution), and details of the consumer protection measures applicable to off-grid electricity and Liquefied Petroleum Gas (LPG) providers.

SA Power Networks

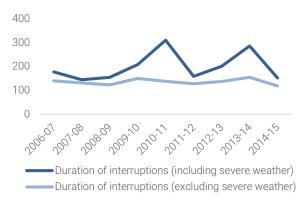
SA Power Networks operates the South Australian electricity distribution network, serving over 850,000 customers across the State.

Statewide, customers experienced the lowest duration of interruptions to supply (152 minutes per customer) since 2007-08.

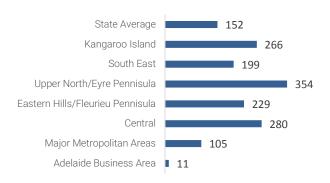
The number and length of outages experienced by customers varies considerably between regions.

Country and remote areas tend to experience longer, and more frequent outages due to the high proportion of network overhead and the greater time to identify and rectify faults. SA Power Networks met each service standard relating to duration and frequency of interruptions to customer supply for all regions in 2014-15.

Average duration (minutes per customer) of electricity supply interruptions (statewide)

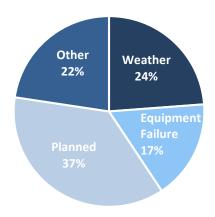


2014-15 average duration (minutes per customer) of electricity supply interruptions



A major contributor to improved performance in 2014-15 was the low impact of severe weather on the network in 2014-15. Nevertheless, weather still caused nearly a quarter of total interruptions to the network.

2014-15 causes of electricity customer supply interruptions



ElectraNet

ElectraNet operates the South Australian transmission network which transports electricity from generators to the State's lower-voltage distribution network (owned by SA Power Networks) and some large industrial customers.

In 2014-15, ElectraNet restored supply after transmission network outages within the required timeframes. There were also historically low numbers of and impacts arising from transmission outages. Transmission outages contributed only one per cent to the duration of outages experienced by customers in 2014-15.

Australian Gas Networks

Australian Gas Networks operates the South Australian gas distribution network, serving over 430,000 customers.

The amount of gas lost from the distribution network reduced in 2014-15, continuing the

downward trend of the past five years. Approximately four per cent of gas entering the gas distribution system was estimated to have been lost in 2014-15.

There was a significant loss of gas supply to Port Pirie and Whyalla in April 2015 following a rupture of Epic Energy's transmission pipeline which Australian Gas Networks depends on to distribute gas supplies to the networks of both towns. There were 9,575 customers were affected for eight days. Excluding this outage, the number of customers experiencing a loss of gas supply was similar to prior years.

Off-grid and LPG retailers and distributors

Approximately 2,800 customers receive electricity through licensed off-grid networks, and approximately 3,200 customers receive gas through licensed LPG networks.

Off-grid and LPG retailers are not covered by the National Energy Retail Law that sets the consumer protections for customers of on-grid energy retailers. However, off-grid and LPG retailers are required to operate their schemes in accordance with their licence requirements, and their customers are afforded similar protections to those with an on-grid energy retailer.

Further Information

The complete Energy Businesses Regulatory Performance Report 2014-15 and time series performance data on the energy network businesses can be found on the Commission's website at www.escosa.sa.gov.au.

If you would like to keep up to date with Commission activities and the release of papers for consultation, subscribe at www.escosa.sa.gov.au/subscribe.aspx.